California Auto Outlook

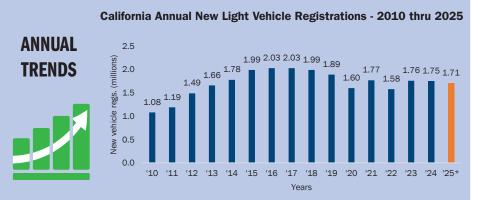
Comprehensive Information on the California Vehicle Market

Volume 21, Number 1 Released April. 2025

Covering First Quarter 2025



Outlook for State New Vehicle Market is Clouded Due to Tariffs



Historical Data sourced from Experian Automotive. *2025 forecast by Auto Outlook. Projections do not reflect potential sales reductions due to non-economic regulatory impacts. Historical figures have been updated since the previous release.

California and U.S New Light Vehicle Registrations Year to date 2024 and 2025 thru March

	C	alifornia			U.S.	
	YTD '24	YTD '25	Change	YTD '24	YTD '25	Change
Registrations						
TOTAL	427,636	463,114	8.3%	3,734,611	3,907,894	4.6%
Car	118,856	120,268	1.2%	707,649	696,586	-1.6%
Light Truck	308,780	342,846	11.0%	3,026,962	3,211,308	6.1%
Domestic	145,590	147,898	1.6%	1,565,341	1,618,207	3.4%
European	66,443	70,311	5.8%	387,577	408,502	5.4%
Japanese	178,140	197,126	10.7%	1,410,503	1,463,122	3.7%
Other Asian	37,463	47,779	27.5%	371,190	418,063	12.6%
Market Share						
Car	27.8	26.0	-1.8	18.9	17.8	-1.1
Light Truck	72.2	74.0	1.8	81.1	82.2	1.1
Domestic	34.0	31.9	-2.1	41.9	41.4	-0.5
European	15.5	15.2	-0.3	10.4	10.5	0.1
Japanese	41.8	42.6	0.8	37.8	37.4	-0.4
Other Asian	8.8	10.3	1.5	9.9	10.7	0.8

Data sourced from Experian Automotive. Other Asian brands includes Genesis, Hyundai, Kia, and VinFast.





Market got off to a strong start in First Quarter of this year

State new light vehicle registrations increased 8.3 percent in the first quarter of 2025 versus a year earlier, above the 4.6 percent improvement in the U.S.

Outlook for rest of year is clouded

Pent-up-demand, combined with improvements in affordability were expected to propel the market in 2025. However, the potential overhaul of U.S. trade policy has added significant unknowns into the new vehicle sales outlook. Initial reports indicate a surge in new vehicle purchases in the months of March and April in anticipation of the implementation of these tariffs, however it remains to be seen if they will result in higher vehicle prices. Current prediction is for state new vehicle registrations to fall to 1.71 million units for all of this year. a 2.3 percent decline from 2024. Due to the fluid nature of current trade policy, the projection is subject to change.

Tesla loses ground in state ZEV market

Tesla registrations in the First Quarter of this year fell 15.1 percent versus year earlier, while registrations for all other ZEVs increased by 35 percent. Tesla's share of the state electric vehicle market fell from 55.5 percent in 1Q '24 to 43.9 percent this year. An aging product lineup and backlash against Elon Musk's political initiatives are likely key factors for the decline in Tesla BEV market share.

ZEV market share declined slightly in first quarter of 2025


ZEV market share in the state was 20.8 percent in the first quarter of 2025, down from 21.3 percent in the fourth quarter of 2024.

TWO YEAR PERSPECTIVE



Vehicle Powertrain Dashboard



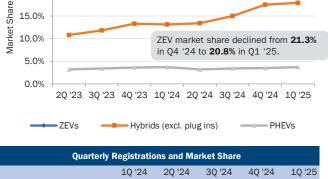




Electric and Hybrid Vehicle Market Share

25.0%

20.0%

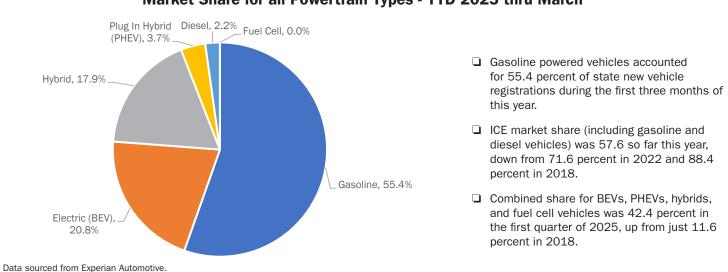


Quarterly

Annual	Registratio	ns and Ma	rket Share		
	2021	2022	2023	2024	YTD '25
ZEV registrations	164564	262382	382573	386469	96416
ZEV share	9.3%	16.6%	21.7%	22.0%	20.8%
Hybrid regs. (excl. plug ins)	160055	144428	196267	258828	82833
Hybrid share (excl. plug ins)	9.1%	9.1%	11.1%	14.8%	17.9%
PHEV regs.	54272	42475	59495	60690	17046
PHEV share	3.1%	2.7%	3.4%	3.5%	3.7%

Quarterly Registrations and Market Share										
	1Q '24	2Q '24	3Q '24	4Q '24	1Q '25					
ZEV registrations	89821	101253	101692	93703	96416					
ZEV share	21.0%	22.0%	23.8%	21.3%	20.8%					
Hybrid regs. (excl. plug ins)	56030	61729	64190	76879	82833					
Hybrid share (excl. plug ins)	13.1%	13.4%	15.0%	17.5%	17.9%					
PHEV regs.	15682	14925	14676	15407	17046					
PHEV share	3.7%	3.2%	3.4%	3.5%	3.7%					

Data sourced from Experian Automotive. ZEVs are full battery electric vehicles and include fuel cell vehicles. PHEVs are plug in hybrids. Hybrid vehicle registrations and market share excludes mild hybrids.



Market Share for all Powertrain Types - YTD 2025 thru March

20.8% California ZEV market share YTD 2025

Data sourced from Experian Automotive.

California and U.S. Markets









YTD 2025

Vehicle Powertrain Dashboard



Make and Model Registrations for ZEVs and PHEVs in California

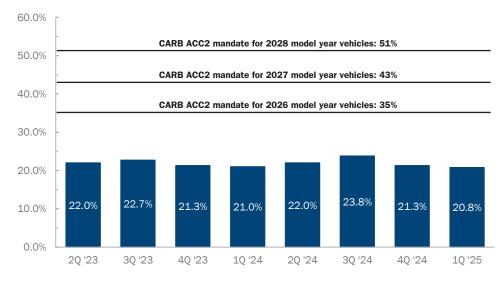
California New Zero Emission Vehicle Registrations by Make									
	YTE) 2024 and Y	'TD 2025 thr	u March					
	Re	egistrations		Market Share (%)					
	YTD '24	YTD '25	% Change	YTD '24	YTD '25	Change			
TOTAL	89,821	96,416	7.3						
Acura	0	1,283		0.0	1.3	1.3			
Audi	2,917	2,335	-20.0	3.2	2.4	-0.8			
BMW	4,406	5,421	23.0	4.9	5.6	0.7			
Cadillac	1,000	1,609	60.9	1.1	1.7	0.6			
Chevrolet	3,004	4,895	62.9	3.3	5.1	1.8			
Dodge	0	79		0.0	0.1	0.1			
Ford	4,048	5,819	43.8	4.5	6.0	1.5			
Genesis	407	566	39.1	0.5	0.6	0.1			
GMC	248	1,041	319.8	0.3	1.1	0.8			
Honda	0	4,517		0.0	4.7	4.7			
Hyundai	3,847	5,192	35.0	4.3	5.4	1.1			
Jaguar	297	621	109.1	0.3	0.6	0.3			
Jeep	0	147		0.0	0.2	0.2			
Kia	3,068	3,021	-1.5	3.4	3.1	-0.3			
Lexus	861	485	-43.7	1.0	0.5	-0.5			
Mercedes	4,872	3,689	-24.3	5.4	3.8	-1.6			
MINI	252	211	-16.3	0.3	0.2	-0.1			
Nissan	996	1,453	45.9	1.1	1.5	0.4			
Other	1,463	1,291	-11.8	1.6	1.3	-0.3			
Polestar	384	312	-18.8	0.4	0.3	-0.1			
Porsche	572	1,367	139.0	0.6	1.4	0.8			
Rivian	3,160	2,885	-8.7	3.5	3.0	-0.5			
Subaru	333	925	177.8	0.4	1.0	0.6			
Tesla	49,875	42,322	-15.1	55.5	43.9	-11.6			
Toyota	1,041	1,886	81.2	1.2	2.0	0.8			
Volkswagen	2,432	2,405	-1.1	2.7	2.5	-0.2			
Volvo	338	639	89.1	0.4	0.7	0.3			

Rank	Model	Туре	Regs.
1	Tesla Model Y	BEV	23,314
2	Tesla Model 3	BEV	13,992
3	Honda Prologue	BEV	4,493
4	Hyundai Ioniq 5	BEV	3,762
5	Ford Mustang Mach-E	BEV	3,601
6	Chevrolet Equinox	BEV	2,688
7	BMW i4	BEV	2,484
8	Tesla Cybertruck	BEV	2,282
9	Volkswagen ID.4	BEV	2,123
10	Ford F-Series Lightning	BEV	2,003
11	Rivian R1S	BEV	1,953
12	Toyota bZ4X	BEV	1,803
13	Tesla Model X	BEV	1,800
14	BMW iX	BEV	1,565
15	Kia EV6	BEV	1,501
16	Mercedes EQB	BEV	1,498
17	Jeep Wrangler	PHEV	1,435
18	Toyota RAV4	PHEV	1,423
19	Chevrolet Blazer EV	BEV	1,385
20	Acura ZDX	BEV	1,283
21	Toyota Prius	PHEV	1,262
22	Kia EV9	BEV	1,168
23	Nissan Ariya	BEV	1,139
24	Hyundai Ioniq 6	BEV	1,138
25	BMW X5	PHEV	1,024

Top 25 Selling BEV and PHEV Models - YTD 2025 thru March

ZEVs are full battery electric vehicles (BEVs) and fuel cell vehicles. PHEVs are plug in hybrids. Data sourced from Experian Automotive.

Quarterly ZEV Registrations as a % of Total Registrations in California



The graph on the left shows new ZEV registrations in California as a percent of industry along with CARB ACC2 mandates for 2026, 2027, and 2028 model year vehicles.

- ZEVs accounted for 20.8 percent of industry registrations in the first quarter of 2025, significantly below the upcoming CARB ACC2 mandated level of 35 percent for 2026 model year vehicles.
- 1Q '25 BEV market share would need to increase by 14.2 share points to meet the CARB mandated level of 35 percent for 2026 model year vehicles, representing a 68 percent increase in BEV registrations.

Data sourced from Experian Automotive.

The California Air Resources Board's 2035 ZEV rule (also known as Advanced Clean Cars II) starts with the 2026 model year. The rule's ZEV stringency requirement starts at 35% and increases steadily each year, culminating with 100% in 2035

MODEL RANKINGS

Tesla Model Y Retains Top Spot as Best-Selling Vehicle in California

The table below shows the top five selling models during the first three months of 2025 in 18 segments. In addition to unit registrations, it also shows each model's market share in its respective segment.



Small Cars: Honda Civic Mid-Size and Large Cars: Toyota Camry Near Luxury Cars: Tesla Model 3 Comp./Mid Size Pickup: Toyota Tacoma

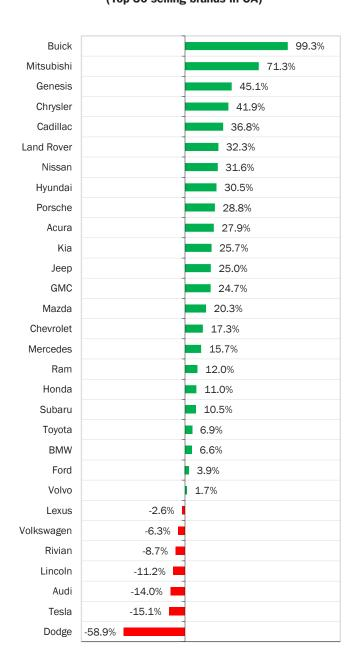
BEST SELLERS IN PRIMARY SEGMENTS

Full Size Pickup: Ford F-Series Compact SUV: Toyota RAV4 2 Row Mid-Size SUV: Honda Prologue Luxury Mid-Size SUV: Lexus RX

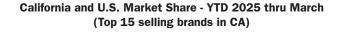
Toyota Corolla 8992 19.6 Honda Accord 7185 23.5 Toyota 86 525 23.5 Leus ES 2631 Kia K4/Force 5009 10.9 Nissan Attima 3366 11.0 Mazda MX5 366 16.4 BMW i4 2484 Toyota Prinis 4886 10.6 Hyundai Sonata 2304 7.5 Subaru BR2 212 5.6 BWW i5-6 BWW 3-Series 1033 5.0 BWW 5-5 BWW 3-Series Model Regs. Share		Тор	o Selli	ing Models in Each Segn	nent - Ne	w Ret	ail Light Vehicle Regis	trations (YTD '2	5 thru March)		
Hond Civic 1289 28.1 Toyota Camny 13792 45.0 Ford Mustang 848 37.9 Tesla Model 3 13992 4 Toyota Corolla 8992 16.6 Morda Accord 71.85 23.5 Toyota 66 525 23.5 Lexus ES 263.1 Kia K/Forte 500 10.9 Nissan Altima 3356 11.0 Mazda MX5 366 1.64 BMW 14 2484 2484 Toyota Afina 4113 9.0 Kia K5 1742 5.7 Nissan Z 125 5.6 BMW 3-Series 1633 1633 BMW 55eine 1032 A4 Toyota Tacoma 1035 5.20 Ford F-Series 979 25.1 Kia Carnival 1956 2 2 Lindi Air 999 7.8 Crevrolet Colorado 1650 8.3 Ram Pickup 559 14.2 Honda Portes 1633 1 BdW 55eine 997 7.8 Crevrolet Tacora 1002 Amote Res Shre Nored<	Small Ca	irs		Mid Size and Larg	ge Cars		Sports/Pon	y Cars	Near Luxury	Cars	
Toyota Corolla 8992 19.6 Honda Accord 7185 23.5 Toyota 86 525 23.5 Lexus ES 26311 Kia K4/Force 5009 10.9 Nissan Attima 3366 11.0 Mazda MX5 366 16.4 BNW i4 2484 Toyota Prinus 4886 10.6 Hyundal Sonata 2304 7.5 Subaru BR2 212 5.5 BNW 3-Series 2006 Subaru BR2 125 5.6 BNW 3-Series 2007 Subaru BR2 125 5.6 BNW 3-Series Model Regs. Share Model <	Model	Regs. S	hare	Model	Regs. S	Share	Model	Regs. Share	Model	Regs.	Share
Kia Ku/Forte 5009 10.9 Nissan Attima 3356 1.0 Mazda MX5 366 16.4 BMW 14 2484 Toyota Prius 4886 10.6 Hyundai Sonata 2304 7.5 Subaru BRZ 212 9.5 Mercedes CClass 2006 Nissan Sentra 4113 9.0 Kia K5 1742 5.7 Nissan Z 212 9.5 Mercedes CClass 2006 Model Regs. Share Model R	Honda Civic	12889	28.1	Toyota Camry	13792	45.0	Ford Mustang	848 37.9	Tesla Model 3	13992	47.9
Toyota Prius 4886 10.6 Hyundai Sonata 2304 7.5 Subaru BRZ 212 9.5 Mercedes Cclass 2066 Nissan Sentra 4113 9.0 Kia K5 1742 5.7 Nissan Z 125 5.6 BMW 3-Series 1633 Model Regs. Share	Toyota Corolla	8992	19.6	Honda Accord	7185	23.5	Toyota 86	525 23.5	Lexus ES	2631	9.0
Nissan Sentra 41.13 9.0 Kia K 5 1742 5.7 Nissan Z 1.25 5.6 BMM 3-Series 1.633 Lucury and High End Sports Cars Compact/Mild Size Pickup Full Size Pickup Nodel Regs. Share Model Regs. Share Nodel Regs. Share Model Regs. Share Mo	Kia K4/Forte	5009	10.9	Nissan Altima	3356	11.0	Mazda MX5	366 16.4	BMW i4	2484	8.5
Luxury and High End Sports Cars Compact/Mid Size Pickup Full Size Pickup Mini Van Model Regs. Share Honda Odyssey 1823 2 Lucid Air 959 7.8 Chevrolet Colorado 1650 8.3 Ram Pickup 5599 14.2 Honda Odyssey 1823 2 Lucid Air 959 7.4 Ford Ranger 1293 6.5 GMC Sierra 5080 12.9 Chrysler Pacifica 1531 1 Model Regs. Share	Toyota Prius	4886	10.6	Hyundai Sonata	2304	7.5	Subaru BRZ	212 9.5	Mercedes C-Class	2066	7.1
Model Regs. Share	Nissan Sentra	4113	9.0	Kia K5	1742	5.7	Nissan Z	125 5.6	BMW 3-Series	1633	5.6
ModelRegs. ShareModelRegs. Sha	Luxury and High End	d Sports Ca	ars						_		
BMW i5 997 8.1 Ford Maverick 2704 1.3.6 Chevrolet Silverado 8727 22.1 Kia Carnival 1956 2 Lucid Air 959 7.8 Chevrolet Colorado 1650 8.3 Ram Pickup 5599 14.2 Honda Odyssey 1823 2 Tesla Model S 934 7.6 Ford Ranger 1293 6.5 GMC Sierra 5080 12.9 Chrysler Pacifica 1531 1 Mercedes E-Class 873 7.1 Nissan Frontier 1107 5.6 Toyota Tundra 4216 10.7 Volkswagne ID.Buzz 282 Large Var Subcompact SUV Compact SUV Compact SUV 2 Row Mid Size SUV Model Regs. Share Model ARegs. Share </td <td>Model</td> <td>Regs. S</td> <td>hare</td> <td></td> <td></td> <td>Share</td> <td></td> <td></td> <td></td> <td></td> <td></td>	Model	Regs. S	hare			Share					
Lucid Air 959 7.8 Chevrolet Colorado 1650 8.8 Ram Pickup 5599 14.2 Honda Odyssey 1823 2 Tesla Model S 934 7.6 Ford Ranger 1293 6.5 GMC Sierra 5080 12.9 Chrysler Pacifica 1531 1 Mercedes E-Class 873 7.1 Nissan Frontier 1107 5.6 Toyta Tundra 4216 10.7 Volkswagne ID.Buzz 282 Model Regs. Share Model Regs. Share Model Regs. Share Mercedes Sprinter 1630 2.40 Subaru Crosstrek 4669 15.8 Honda CR-V 1356 1.6.5 Subaru Outback 3295 1.6 Ford E-Series 937 1.3.8 Toyta Corolla Cross 320 1.0.8 Nissan Rogue 5454 6.5 Subaru Outback 3295 1.6 Rivian EDV 482 7.1 Model Cross 322 7.2 Hyundai Tucson 4497 54 Jeep Grand	BMW 5-Series	1032	8.4	Toyota Tacoma	10355	52.0	Ford F-Series	9979 25.3	Toyota Sienna	3233	36.3
Tesla Model S 934 7.6 Ford Ranger 1293 6.5 GMC Slerra 5080 12.9 Chrysler Pacifica 1531 1 Mercedes E-Class 873 7.1 Nissan Frontier 1107 5.6 GMC Slerra 5080 12.9 Chrysler Pacifica 1531 1 Mercedes E-Class 873 7.1 Nissan Frontier 1107 5.6 GMC Slerra 5080 12.9 Chrysler Pacifica 1531 1 Model Regs. Share Model Regs. Share Model Regs. Share Model Regs. Share Ford Transit Connect 2148 31.7 Honda HR-V 5365 17.4 Toyota RAV4 16719 19.9 Honda Prologue 4493 2 Mercedes Sprinter 1630 24.0 Subaru Constrek 4869 15.8 Honda RV 13565 16.2 Ford Mustang Mach-E 3601 1 Rivina EDV Large SUV Chervolet Trax 3228 10.5 Chervolet Equinox 5003 6.0 Hyundai Stan 6 5003 6.0 Hyundai	BMW i5	997	8.1	Ford Maverick	2704	13.6	Chevrolet Silverado	8727 22.1	Kia Carnival	1956	22.0
Mercedes E-Class 873 7.1 Nissan Frontier 1107 5.6 Toyota Tundra 4216 10.7 Volkswagne ID.Buzz 282 Large Var Subcompact SUV Compact SUV Compact SUV Regs. Share Model	Lucid Air	959	7.8	Chevrolet Colorado	1650	8.3	Ram Pickup	5599 14.2	Honda Odyssey	1823	20.5
Large Van Subcompact SUV Compact SUV Compact SUV 2 Row Mid Size SUV Model Regs. Share Honda Prologue 4493 2 Mercedes Sprinter 1630 24.0 Subaru Crosstrek 4869 15.8 Honda CR-V 13565 16.2 Ford Mustang Mach-E 3601 1 Ford E-Series 937 13.8 Toyota Corolla Cross 3320 10.8 Nissan Rogue 5454 6.5 Subaru Outback 3295 1 Rivian EDV 482 7.1 Mazda CX-30 2225 7.2 Hyundai Tucson 4497 5.4 Jeep Grand Cherokee 1448 3 Row Mid Size SUV Large SUV Large SUV Luxury Subcompact SUV Luxury Compact SUV Luxury Compact SUV Luxury Compact SUV Luxury	Tesla Model S	934	7.6	Ford Ranger	1293	6.5	GMC Sierra	5080 12.9	Chrysler Pacifica	1531	17.2
Model Regs. Share Share Model Regs. Share Model R	Mercedes E-Class	873	7.1	Nissan Frontier	1107	5.6	Toyota Tundra	4216 10.7	Volkswagne ID.Buzz	282	3.2
Ford Transit Connect 2148 31.7 Honda HR-V 5365 17.4 Toyota RAV4 16719 1.9.9 Honda Prologue 4493 2 Mercedes Sprinter 1630 24.0 Subaru Crosstrek 4869 15.8 Honda CR-V 13565 16.2 Ford Mustang Mach-E 3601 1 Ford E-Series 937 13.8 Toyota Corolla Cross 3320 10.8 Nissan Rogue 5454 6.5 Subaru Outback 3295 1 Ram Promaster 817 12.0 Chevrolet Trax 3228 10.5 Chevrolet Equinox 5003 6.0 Hyundai Santa Fe 3098 1 Rivian EDV 482 7.1 Mazda CX-30 2225 7.2 Hyundai Tucson 4497 5.4 Jeep Grand Cherokee 1448 Model Regs. Share Model Regs. S	Large Va	n		Subcompact S	SUV		Compact	suv	2 Row Mid Siz	ze SUV	
Mercedes Sprinter 1630 24.0 Subaru Crosstrek 4869 15.8 Honda CR-V 13565 16.2 Ford Mustang Mach-E 3601 1 Ford E-Series 937 13.8 Toyota Corolla Cross 3320 10.8 Nissan Rogue 5545 6.5 Subaru Outback 3295 1 Ram Promaster 817 12.0 Chevrolet Trax 3228 10.5 Chevrolet Equinox 5003 6.0 Hyundai Santa Fe 3098 1 Rivian EDV 482 7.1 Mazda CX-30 2225 7.2 Hyundai Tucson 4497 5.4 Jeep Grand Cherokee 1448 Model Regs. Share Model Regs. Share <td< td=""><td>Model</td><td>Regs. S</td><td>hare</td><td>Model</td><td>Regs. S</td><td>Share</td><td>Model</td><td>Regs. Share</td><td>Model</td><td>Regs.</td><td>Share</td></td<>	Model	Regs. S	hare	Model	Regs. S	Share	Model	Regs. Share	Model	Regs.	Share
Ford E-Series 937 13.8 Toyota Corolla Cross 3320 10.8 Nissan Rogue 5454 6.5 Subaru Outback 3295 1 Ram Promaster 817 12.0 Chevrolet Trax 3228 10.5 Chevrolet Equinox 5003 6.0 Hyundai Santa Fe 3098 1 Rivian EDV 482 7.1 Mazda CX-30 2225 7.2 Hyundai Tucson 4497 5.4 Jeep Grand Cherokee 1448 Omdel Regs. Share Model Regs. Share	Ford Transit Connect	2148 3	31.7	Honda HR-V	5365	17.4	Toyota RAV4	16719 19.9	Honda Prologue	4493	20.4
Ram Promaster 817 12.0 Chevrolet Trax 3228 10.5 Chevrolet Equinox 5003 6.0 Hyundai Santa Fe 3098 1 Rivian EDV 482 7.1 Mazda CX-30 2225 7.2 Hyundai Tucson 4497 5.4 Jeep Grand Cherokee 1448 1448 3 Row Mid Size SUV Large SUV Large SUV Luzury Subcompact SUV Luzury Compact SUV Luzury Compact SUV Model Regs. Share Model Lexus NX 3931 Starta Fe 3098 1 Toyota Grand Highlan 2891 10.3 Toyota Land Cruiser 1850 14.9 Mercedes GLA-Class 1034 13.7 Mercedes GLC-Class 3289 Kia Telluride	Mercedes Sprinter	1630 2	24.0	Subaru Crosstrek	4869	15.8	Honda CR-V	13565 16.2	Ford Mustang Mach-E	3601	16.3
Rivian EDV 482 7.1 Mazda CX-30 2225 7.2 Hyundai Tucson 4497 5.4 Jeep Grand Cherokee 1448 3 Row Mid Size SUV Large SUV Large SUV Large SUV Luxury Subcompact SUV Luxury Compact SUV Model Regs. Share Model <td>Ford E-Series</td> <td>937 :</td> <td>13.8</td> <td>Toyota Corolla Cross</td> <td>3320</td> <td>10.8</td> <td>Nissan Rogue</td> <td>5454 6.5</td> <td>Subaru Outback</td> <td>3295</td> <td>14.9</td>	Ford E-Series	937 :	13.8	Toyota Corolla Cross	3320	10.8	Nissan Rogue	5454 6.5	Subaru Outback	3295	14.9
All of the formation of the f	Ram Promaster	817 :	12.0	Chevrolet Trax	3228	10.5	Chevrolet Equinox	5003 6.0	Hyundai Santa Fe	3098	14.0
ModelRegs. ShareModelRegs. Shar	Rivian EDV	482	7.1	Mazda CX-30	2225	7.2	Hyundai Tucson	4497 5.4	Jeep Grand Cherokee	1448	6.6
Ford Explorer362612.9Ford Bronco279122.5Mercedes EQB149819.8Tesla Model Y233145Honda Pilot341912.2Chevrolet Tahoe213617.2Audi Q3105814.0Lexus NX39313Toyota Grand Highlan289110.3Toyota Land Cruiser185014.9Mercedes GLA-Class103413.7Mercedes GLC-Class32893289Kia Sorento26419.4Chevrolet Suburban156212.6Audi Q4 E-Tron95012.6Audi Q52104341Kia Telluride25279.0GMC Yukon XL10818.7BMW X191512.1Porsche Macan1941341ModelRegs.ShareModelRegs.ShareModelRegs.ShareModelRegs.ShareModelRegs.ShareModelRegs.ShareModelRegs.ShareModelRegs.ShareLexus RX436415.4Rivian R1S195318.2Tesla Model 31399211.6Tesla Model Y2331416719Mercedes GLE-Class27679.8Land Rover Range Rover154614.4Honda Civic128910.7Honda CR-V13565Tesla Model X18006.4Lexus TX129212.1Toyota Corolla89927.5Toyota Tacoma1035	3 Row Mid Si	ze SUV		Large SUV			Luxury Subcom	pact SUV	Luxury Compa	ct SUV	
Honda Pilot 3419 12.2 Chevrolet Tahoe 2136 17.2 Audi Q3 1058 14.0 Lexus NX 3931 Toyota Grand Highlan 2891 10.3 Toyota Land Cruiser 1850 14.9 Mercedes GLA-Class 1034 13.7 Mercedes GLC-Class 3289 Kia Sorento 2641 9.4 Chevrolet Suburban 1562 12.6 Audi Q4 E-Tron 950 12.6 Audi Q5 2104 Kia Telluride 2527 9.0 GMC Yukon XL 1081 8.7 BMW X1 915 12.1 Porsche Macan 1941 Luxury Mid Size Sur Luxury Large SUV Top Selling Passenger Cars Top Selling Light Trucks Model Regs. Share Model Toyota Camry 13792 11.6 Toyota RAV4 <td>Model</td> <td>Regs. S</td> <td>hare</td> <td>Model</td> <td>Regs. S</td> <td>Share</td> <td>Model</td> <td>Regs. Share</td> <td>Model</td> <td>Regs.</td> <td>Share</td>	Model	Regs. S	hare	Model	Regs. S	Share	Model	Regs. Share	Model	Regs.	Share
Toyota Grand Highlan 2891 10.3 Toyota Land Cruiser 1850 14.9 Mercedes GLA-Class 1034 13.7 Mercedes GLC-Class 3289 Kia Sorento 2641 9.4 Chevrolet Suburban 1562 12.6 Audi Q4 E-Tron 950 12.6 Audi Q5 2104 Kia Telluride 2527 9.0 GMC Yukon XL 1081 8.7 BMW X1 915 12.1 Porsche Macan 1941 Model Regs. Share Model Regs. Share<	Ford Explorer	3626 :	12.9	Ford Bronco	2791	22.5	Mercedes EQB	1498 19.8	Tesla Model Y	23314	53.2
Kia Sorento26419.4Chevrolet Suburban156212.6Audi Q4 E-Tron95012.6Audi Q52104Kia Telluride25279.0GMC Yukon XL10818.7BMW X191512.1Porsche Macan1941Luxury Mid Size SUVLuxury Large SUVTop Selling Passenger CarsModelRegs. ShareModelRegs. ShareModelReg	Honda Pilot	3419 :	12.2	Chevrolet Tahoe	2136	17.2	Audi Q3	1058 14.0	Lexus NX	3931	9.0
Kia Telluride25279.0GMC Yukon XL10818.7BMW X191512.1Porsche Macan1941Luxury Mid Size SUVLuxury Large SUVTop Selling Passenger CarsTop Selling Light TrucksModelRegs. ShareModelRegs. ShareModelRegs. ShareModelRegs. ShareLexus RX436415.4Rivian R1S195318.2Tesla Model 31399211.6Tesla Model Y23314BMW X5288410.2Cadillac Escalade171516.0Toyota Camry1379211.5Toyota RAV416719Mercedes GLE-Class27679.8Land Rover Range Rover154614.4Honda Civic1288910.7Honda CR-V13565Tesla Model X18006.4Lexus TX129212.1Toyota Corolla89927.5Toyota Tacoma10355	Toyota Grand Highlan	2891 :	10.3	Toyota Land Cruiser	1850	14.9	Mercedes GLA-Class	1034 13.7	Mercedes GLC-Class	3289	7.5
Luxury Mid Size SUVTop Selling Passenger CarsTop Selling Light TrucksModelRegs. ShareModelRegs. ShareModelRegs. ShareModelRegs. ShareModelRegs. ShareLexus RX436415.4Rivian R1S195318.2Tesla Model 31399211.6Tesla Model Y23314BMW X5288410.2Cadillac Escalade171516.0Toyota Camry1379211.5Toyota RAV416719Mercedes GLE-Class27679.8Land Rover Range Rover154614.4Honda Civic1288910.7Honda CR-V13565Tesla Model X18006.4Lexus TX129212.1Toyota Corolla89927.5Toyota Tacoma10355	Kia Sorento	2641	9.4	Chevrolet Suburban	1562	12.6	Audi Q4 E-Tron	950 12.6	Audi Q5	2104	4.8
ModelRegs. ShareModelRegs. ShareRegs. ShareRe	Kia Telluride	2527	9.0	GMC Yukon XL	1081	8.7	BMW X1	915 12.1	Porsche Macan	1941	4.4
Lexus RX 4364 15.4 Rivian R1S 1953 18.2 Tesla Model 3 13992 11.6 Tesla Model Y 23314 BMW X5 2884 10.2 Cadillac Escalade 1715 16.0 Toyota Camry 13792 11.5 Toyota RAV4 16719 Mercedes GLE-Class 2767 9.8 Land Rover Range Rover 1546 14.4 Honda Civic 1289 10.7 Honda CR-V 13565 Tesla Model X 1800 6.4 Lexus TX 1292 12.1 Toyota Corolla 8992 7.5 Toyota Tacoma 10355	Luxury Mid Si	Size SUV Luxury Large SUV Top Sel		Top Selling Passenger Cars		Top Selling Ligh	t Trucks				
BMW X5 2884 10.2 Cadillac Escalade 1715 16.0 Toyota Camry 13792 11.5 Toyota RAV4 16719 Mercedes GLE-Class 2767 9.8 Land Rover Range Rover 1546 14.4 Honda Civic 12889 10.7 Honda CR-V 13565 Tesla Model X 1800 6.4 Lexus TX 1292 12.1 Toyota Corolla 8992 7.5 Toyota Tacoma 10355	Model	Regs. S	hare	Model	Regs. S	Share	Model	Regs. Share	Model	Regs.	Share
Mercedes GLE-Class 2767 9.8 Land Rover Range Rover 1546 14.4 Honda Civic 12889 10.7 Honda CR-V 13565 Tesla Model X 1800 6.4 Lexus TX 1292 12.1 Toyota Corolla 8992 7.5 Toyota Tacoma 10355	Lexus RX	4364	15.4	Rivian R1S	1953	18.2	Tesla Model 3	13992 11.6	Tesla Model Y	23314	6.8
Tesla Model X 1800 6.4 Lexus TX 1292 12.1 Toyota Corolla 8992 7.5 Toyota Tacoma 10355	BMW X5	2884	10.2	Cadillac Escalade	1715	16.0	Toyota Camry	13792 11.5	Toyota RAV4	16719	4.9
	Mercedes GLE-Class	2767	9.8	Land Rover Range Rover	1546	14.4	Honda Civic	12889 10.7	Honda CR-V	13565	4.0
BMW iX 1565 5.5 BMW X7 956 8.9 Honda Accord 7185 6.0 Ford F-Series 9979	Tesla Model X	1800	6.4	Lexus TX	1292	12.1	Toyota Corolla	8992 7.5	Toyota Tacoma	10355	3.0
	BMW iX	1565	5.5	BMW X7	956	8.9	Honda Accord	7185 6.0	Ford F-Series	9979	2.9

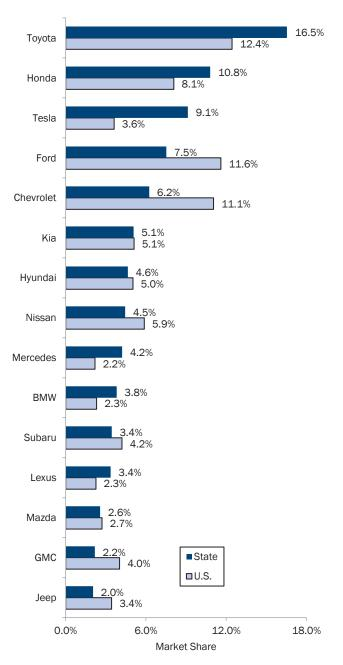
BRAND SUMMARY

Registrations Increased by More Than 25 Percent for 12 Brands; Toyota and Honda are Market Leaders



Percent Change in Brand Registrations YTD 2025 thru March vs. YTD 2024 (Top 30 selling brands in CA)







Registrations increased by more than 30 percent for Buick, Mitsubishi, Genesis, Chrysler, Cadillac, Land Rover, Nissan, and Hyundai.



Toyota, Honda, Tesla, Ford, and Chevrolet were market share leaders in California.

Detailed Results for All Brands in California Market

California New Car and Light Truck Registrations												
First Quarter								Annual Totals				
	R	egistrations	5	Mark	et Share (%	5)	F	Registrations	;	Marke	et Share (%	6)
	1Q '24	1Q '25	% Change	1Q '24	1Q '25	Change	2023	2024	% Change	2023	2024	Change
TOTAL	427,636	463,114	8.3				1,764,330	1,754,442	-0.6			
Acura	3,320	4,246	27.9	0.8	0.9	0.1	15,141	13,611	-10.1	0.9	0.8	-0.1
Alfa Romeo	315	162	-48.6	0.1	0.0	-0.1	1,252	891	-28.8	0.1	0.1	0.0
Audi	9,574	8,237	-14.0	2.2	1.8	-0.4	38,840	33,676	-13.3	2.2	1.9	-0.3
BMW	16,561	17,660	6.6	3.9	3.8	-0.1	63,846	65,345	2.3	3.6	3.7	0.1
Buick	1,301	2,593	99.3	0.3	0.6	0.3	4,791	5,788	20.8	0.3	0.3	0.0
Cadillac	3,356	4,590	36.8	0.8	1.0	0.2	11,529	13,842	20.1	0.7	0.8	0.1
Chevrolet	24,650	28,910	17.3	5.8	6.2	0.4	118,141	107,851	-8.7	6.7	6.1	-0.6
Chrysler	1,150	1,632	41.9	0.3	0.4	0.1	6,803	4,638	-31.8	0.4	0.3	-0.1
Dodge	4,948	2,032	-58.9	1.2	0.4	-0.8	12,620	13,358	5.8	0.7	0.8	0.1
Ford	33,516	34,814	3.9	7.8	7.5	-0.3	135,025	128,726	-4.7	7.7	7.3	-0.4
Genesis	1,757	2,549	45.1	0.4	0.6	0.2	7,900	7,492	-5.2	0.4	0.4	0.0
GMC	8,073	10,071	24.7	1.9	2.2	0.3	33,868	36,459	7.7	1.9	2.1	0.2
Honda	45,067	50,016	11.0	10.5	10.8	0.3	172,358	191,933	11.4	9.8	10.9	1.1
Hyundai	16,493	21,517	30.5	3.9	4.6	0.7	74,061	79,833	7.8	4.2	4.6	0.4
Infiniti	1,346	989	-26.5	0.3	0.2	-0.1	5,930	4,530	-23.6	0.3	0.3	0.0
Jaguar	643	831	29.2	0.2	0.2	0.0	1,321	4.040	205.8	0.1	0.2	0.1
Jeep	7,583	9,477	25.0	1.8	2.0	0.2	40,801	29,103	-28.7	2.3	1.7	-0.6
Kia	18,708	23,513	25.7	4.4	5.1	0.7	82,769	84,252	1.8	4.7	4.8	0.1
Land Rover	3,392	4,488	32.3	0.8	1.0	0.2	11,286	13,764	22.0	0.6	0.8	0.2
Lexus	15,999	15,581	-2.6	3.7	3.4	-0.3	56,140	62,827	11.9	3.2	3.6	0.4
Lincoln	1,324	1,176	-11.2	0.3	0.3	0.0		4,991	25.9	0.2	0.3	0.1
Maserati	389	153	-60.7	0.1	0.0	-0.1	981	951	-3.1	0.1	0.1	0.0
Mazda	9,929	11.941	20.3	2.3	2.6	0.3	36,790	39.652	7.8	2.1	2.3	0.2
Mercedes	16,897	19,543	15.7	4.0	4.2	0.2	68,264	68,619	0.5	3.9	3.9	0.0
MINI	1,269	1,058	-16.6	0.3	0.2	-0.1	5,055	4.095	-19.0	0.3	0.2	-0.1
Mitsubishi	669	1,146	71.3	0.2	0.2	0.0	3,523	2,922	-17.1	0.2	0.2	0.0
Nissan	15,662	20,610	31.6	3.7	4.5	0.8	66.442	68,608	3.3	3.8	3.9	0.1
Polestar	384	312	-18.8	0.1	0.1	0.0	3,125	1,957	-37.4	0.2	0.1	-0.1
Porsche	3,821	4,923	28.8	0.9	1.1	0.2	16,784	16,957	1.0	1.0	1.0	0.0
Ram	5,727	6,417	12.0	1.3	1.4	0.1		22,241	-21.4	1.6	1.3	-0.3
Rivian	3,160	2,885	-8.7	0.7	0.6	-0.1	10,275	12,031	17.1	0.6	0.7	0.1
Subaru	14,460	15.972	10.5	3.4	3.4	0.0	64,597	60.393	-6.5	3.7	3.4	-0.3
Tesla	49,875	42,322	-15.1	11.7	9.1	-2.6	229,975	202,981	-11.7	13.0	11.6	-1.4
Toyota	71,688	76,625	6.9	16.8	16.5	-0.3	277,141	289.036	4.3	15.7	16.5	0.8
Volkswagen	8,698	8,152	-6.3	2.0	1.8	-0.2	35.083	31,852	-9.2	2.0	1.8	-0.2
Volvo	3,676	3,739	1.7	0.9	0.8	-0.1	13,448	14,719	9.5	0.8	0.8	0.0
Other	2,256	2,232	-1.1	0.5	0.5	0.0	6,158	10,478	70.2	0.3	0.6	0.3
Data sourced from	/	7 -		0.0	0.0	0.0	3,200	,0		0.0	0.0	0.0

The table above shows new light vehicle (car and light truck) registrations in California. Figures are shown for the First Quarters of 2024 and 2025, and annual totals for 2023 and 2024. Vehicle registrations are recorded based on when the vehicle title information is processed by the state, which typically occurs after the vehicle is sold. The top ten ranked brands in each category are shaded yellow. Historical figures have been updated since the previous release.

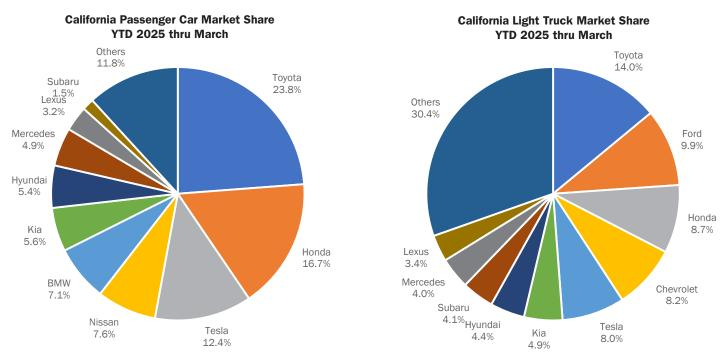
California Auto Outlook

Published by: Auto Outlook, Inc., PO Box 390 Exton, PA 19341 Phone 610-640-1233 Email: jfoltz@autooutlook.com

Any material quoted must be attributed to California Auto Outlook, published by Auto Outlook, Inc. on behalf of the California New Car Dealers Association. Data source must also be shown as "Data sourced from Experian Automotive." **Please contact CNCDA with any questions or comments regarding the publication.** Copyright: Auto Outlook, Inc. April, 2025.

At Auto Outlook, we strive to provide sound and accurate analyses and forecasts based upon the data available to us. However, our forecasts are derived from third-party data and contain a number of assumptions made by Auto Outlook and its management, including, without limitation, the accuracy of the data compiled. As a result, Auto Outlook can make no representation or warranty with respect to the accuracy or completeness of the data we provide or the forecasts or projections that we make based upon such data. Auto Outlook expressly disclaims any such warranties, and undue reliance should not be placed on any such data, forecasts, projections, or predictions. Auto Outlook undertakes no obligation to update or revise any predictions or forecasts, whether as a result of any new data, the occurrence of future events, or otherwise.

BRAND MARKET SHARES



Toyota Leads California Light Truck Market; Ford and Honda are Second and Third

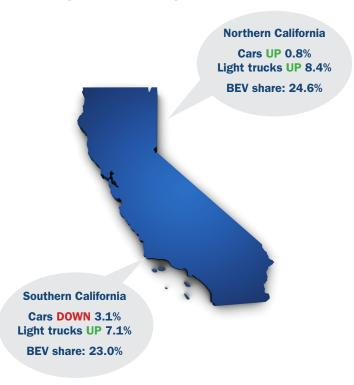
The two graphs above show the top ten selling brands in the California passenger car and light truck markets during the first three months of 2025. Light trucks consists of all SUVs, pickups, and vans. Data sourced from Experian Automotive.

REGIONAL MARKETS IN CALIFORNIA

Northern California New Retail Market Improved by 6.4% in First Quarter 2025 BEV share in Northern California exceeded 24 percent

New Retail Light Vehicle Regi	strations (exclue	ding fleets) YTI) thru Mar.
North and South California	YTD '24	YTD '25	% chg.
Statewide Total	376,608	395,006	4.9%
Cars	106,080	104,104	-1.9%
Light Trucks	270,528	290,902	7.5%
Northern California	128,314	136,546	6.4%
Cars	33,176	33,438	0.8%
Light Trucks	95,138	103,108	8.4%
Southern California	248,294	258,460	4.1%
Cars	72,904	70,666	-3.1%
Light Trucks	175,390	187,794	7.1%
Selected Regional Markets			
San Francisco Bay	73,342	76,969	4.9%
Cars	19,356	19,778	2.2%
Light Trucks	53,986	57,191	5.9%
LA and Orange Counties	143,706	149,176	3.8%
Cars	43,002	42,247	-1.8%
Light Trucks	100,704	106,929	6.2%
San Diego County	35,561	36,378	2.3%
Cars	9,241	8,435	-8.7%
Light Trucks	26,320	27,943	6.2%

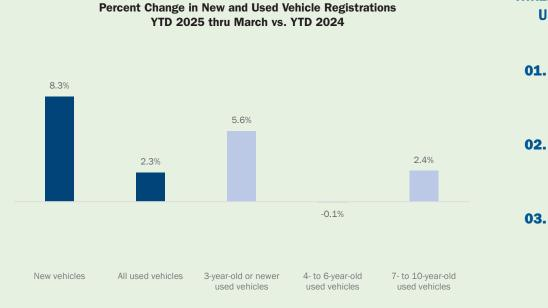
Percent Change in New Retail Registrations - YTD '25 vs. YTD '24



Data sourced from Experian Automotive.

CALIFORNIA USED VEHICLE MARKET

Used Vehicle Market Increased by 2.3 Percent in 1Q '25 vs. Year Earlier



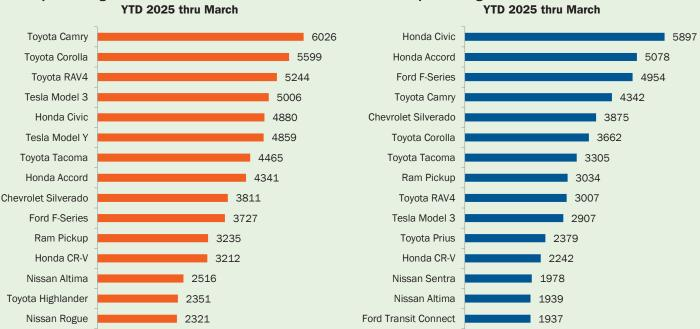
Data sourced from Experian Automotive.

TOP SELLING MODELS IN USED VEHICLE MARKET

Toyota Camry and Honda Civic are Top Sellers in Used Vehicle Market

Top 15 Selling Models for Vehicles 4-Years-Old or Newer

The two graphs below show the top 15 selling models in California for two age classifications: vehicles 4-years-old or newer, and 5- to 8-year-old vehicles.



Top 15 Selling Models for 5- to 8-Year-Old Vehicles YTD 2025 thru March

THREE KEY TRENDS IN

USED VEHICLE

MARKET

up 8.3 percent.

declined slightly.

below).

The state used vehicle market

increased 2.3 percent during the first

three months of this year versus year earlier. The new vehicle market was

As shown on the graph to the left, registrations for 3-year-old or newer

used vehicles increased 5.6% so far this year. The 4- to 6-year old market

Toyota Camry, Toyota Corolla, Toyota RAV4, Tesla Model 3, and Honda Civic were the top five sellers among 4-year -old or newer vehicles (see graph

Data sourced from Experian Automotive.